



Social Guide. An introduction to The Ashmolean Museum for primary school groups coming for a Roman Britain session.




I am going to The Ashmolean Museum. Inside the Museum are objects and artworks from different places and times. The Museum is a very large building.

When I visit with my school I will enter through the St Giles entrance.



I will walk through some glass doors.



There is a friendly person on the left who is there to make sure everything is kept safe.



There are some doors down to the Learning Centre and also a lift.



I will go down the stairs past some toilets.




I can leave my things in the lunch room.




There are coat hooks and a tub for my bag and lunch.



I can use the stairs to go from the Lunch room.



This is the Atrium. There are stairs to different floors in the Museum.




Or I can use the lift.



Around the Museum, there are people who will help me and show me the way. They also keep the art and objects safe.



If I have any questions about anything I can ask any of the adults who work in the Museum. To get to the England Gallery I will use the stairs or the lift. There are lots of stairs to all the different galleries.



I will visit this gallery and find lots of objects that will teach me more about life in Anglo-Saxon times.



I will handle some objects with a small group of children from my class.

There is shop where I can buy things if my teacher can take us.



When I want to leave, I can go through doors to the Learning Centre to collect my things.



When I leave I will say thank you and goodbye. I hope I will visit the Museum again.



Social Guide to the Museum Primary School 'Unearthing the Anglo-Saxons' session 14/05/2019